

# Hardware

A	JCBC M6 x 60mm		x 8
В	M6 x 15mm Barrel Nut		x 8
С	Wood Dowel M10 x 30mm		x 4
D	CSK M4 x 25mm	<b>j</b> ummun	x 24
E	M4 Allen Key		x 1

### **ASSEMBLY TIPS**

Remove hardware from box and sort by size to check that all hardware and parts are present before assembling. Follow instructions below in the proper sequence to ensure fast, easy and correct assembly.

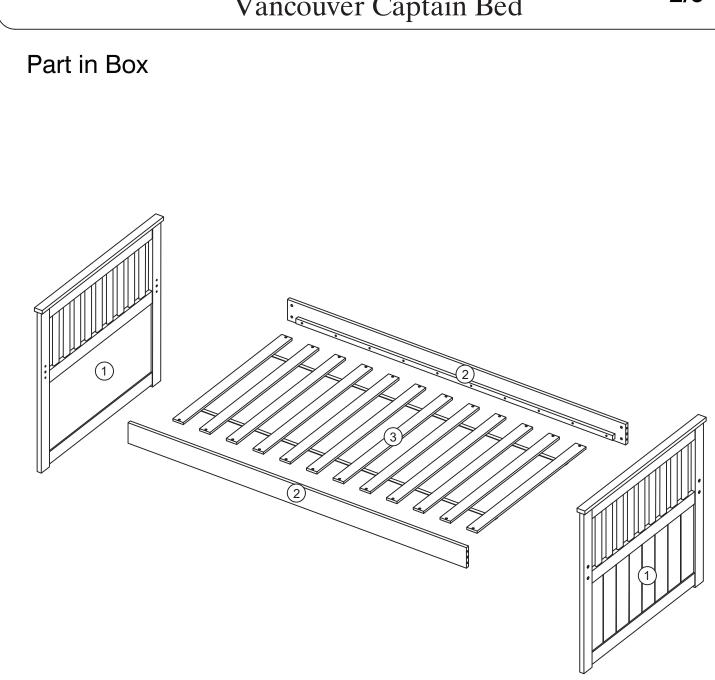
## 🖄 WARNING !!

DO NOT FULLY TIGHTEN ALL BOLTS UNTIL ALL PARTS ARE IN PLACE. FAILURE TO FOLLOW THIS INSTRUCTION MAY CAUSE THE BOLTS TO BE MISALIGNED DURING THE ASSEMBLY.

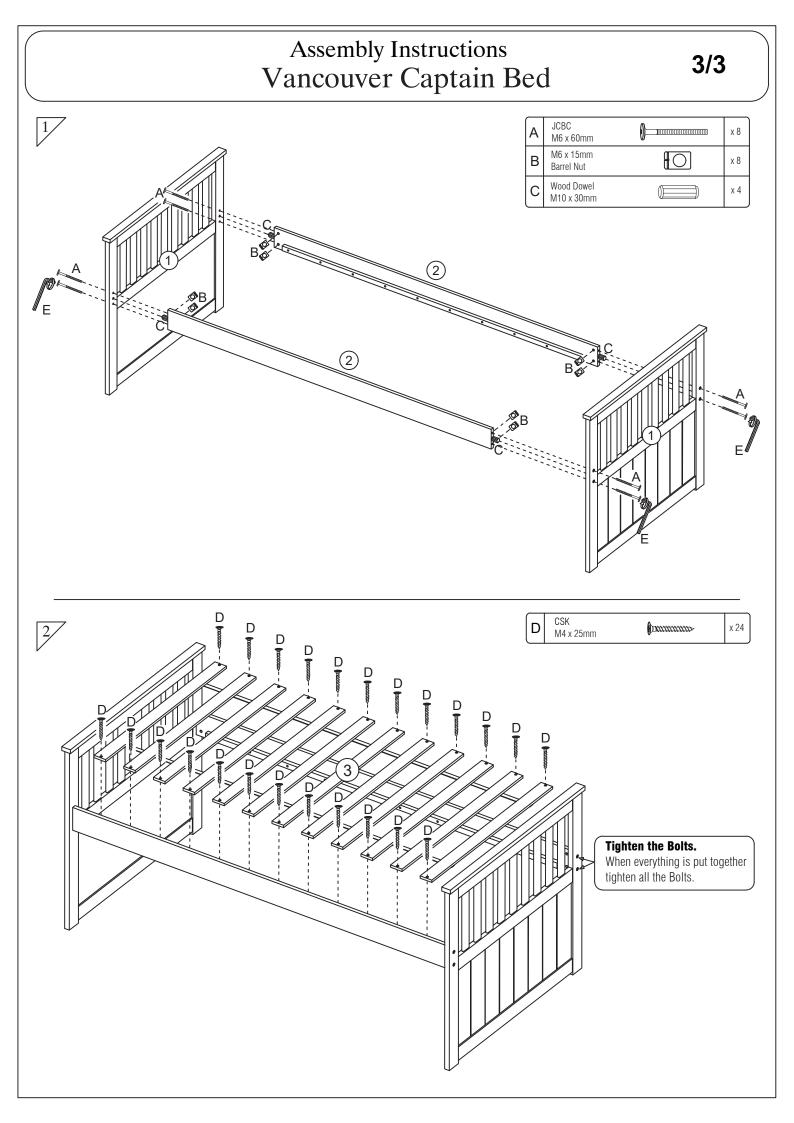
Tool required for assembly :

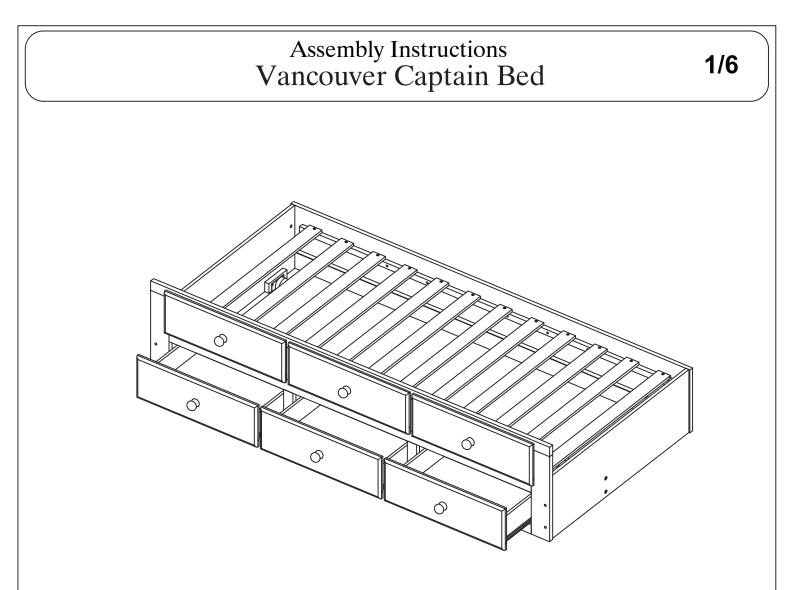
- \* Allen Key ( supplied )
- \* Phillips Screwdriver ( not supplied )





Parts No	Description	Qty	Carton #
1	HB. FB Panel	2	1/2
2	Side Rail	2	1/2
3	Bed Slats	1	1/2





# Hardware

A	JCBC M6 x 60mm	x 12
В	JCBC M6 x 35mm	x 8
С	M6 x 15mm (Long) Barrel Nut	x 4
D	M6 x 13mm (Short) Barrel Nut	x 8
E	Wood Dowel M8 x 30mm	x 4
F	Minifix Housing (Short)	x 18
G	Connecting Bolt (Short)	x 18

Н	CSK M4 x 25mm	))))))))))))	x 36
	CSK M3.5 x 16mm	)) <i>nuuun</i> >	x 22
J	M4 Allen Key		x 1
K	Handle Screw M4 x 28mm		x 6
L	Caster	50	x 4
М	Wood Handle	$\bigcirc \mathfrak{D}$	x 6

#### ASSEMBLY TIPS

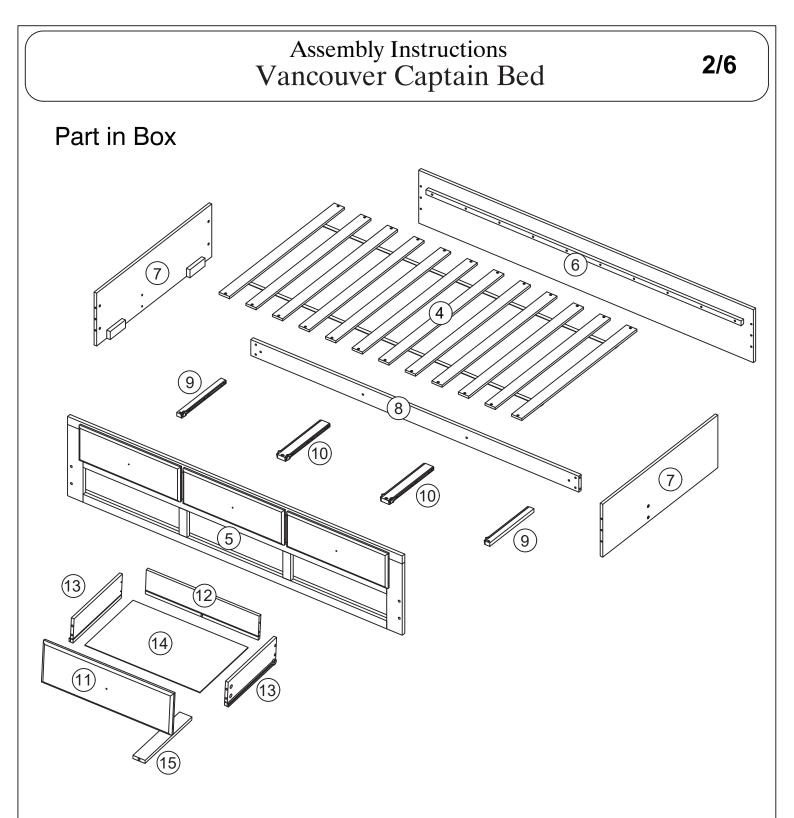
Remove hardware from box and sort by size to check that all hardware and parts are present before assembling. Follow instructions below in the proper sequence to ensure fast, easy and correct assembly.

### 🖄 WARNING !!

DO NOT FULLY TIGHTEN ALL BOLTS UNTIL ALL PARTS ARE IN PLACE. FAILURE TO FOLLOW THIS INSTRUCTION MAY CAUSE THE BOLTS TO BE MISALIGNED DURING THE ASSEMBLY.

### Tool required for assembly :

- \* Allen Key ( supplied )
- \* Phillips Screwdriver ( not supplied )



Parts No	Description	Qty	Carton #
4	Bed Slats	1	2/2
5	Front Panel	1	2/2
6	Back Panel	1	2/2
7	Side Panel	2	2/2
8	Center Support	1	2/2
9	Bottom Support ( Left & Right )	2	2/2

		-	
Parts No	Description	Qty	Carton #
10	Bottom Support ( Mid. )	2	2/2
11	Drawer Face	3	2/2
12	Drawer Back Panel	3	2/2
13	Drawer Side Panel ( Left & Right )	6	2/2
14	Drawer Bottom Panel	3	2/2
15	Drawer Bottom Support	3	2/2

